# SoftBank Business Overview & Growth Strategy

SoftBank Corp. August 4, 2021

#### **Disclaimer**

#### Important Notice Regarding Forward Looking Statements and Other Information

This document is based on the information available to SoftBank Corp. ("we" or "the Company") as of the time hereof and assumptions which it believes are reasonable. Statements contained herein that are not historical facts, including, without limitation, our plans, forecasts, strategies and beliefs about our business and financial prospects, are forward-looking statements. Forward-looking statements often include the words such as "targets", "plans", "believes", "hopes", "continues", "expects", "aims", "intends", "will", "may", "should", "would", "could" "anticipates", "estimates", "projects" or words or terms of similar substance or the negative thereof. These forward-looking statements do not represent any guarantee by us or our management of future performance or of any specific outcome are subject to various risks and uncertainties, including, without limitation, general economic conditions, conditions in the Japanese telecommunications market, our ability to adopt new technologies and business models, competition with other mobile telecommunications providers, our ability to improve and maintain our telecommunications network, our reliance on third parties in conducting our business, including SoftBank Group Corp. and its other subsidiaries and associates, our major vendors and suppliers, and other third parties, risks relating to M&A and other strategic transactions, risks relating to information security and handling of personally identifiable information, changes in the substance and interpretation of other laws and regulations and other important factors, which may cause actual results to differ materially from those expressed or implied in any forward-looking statement. The Company expressly disclaims any obligation or responsibility to update, revise or supplement any forward-looking statement in any document or generally to the extent allowed by law or stock exchange rule. Use of or reliance on the information in this material is at your own risk. Information regarding companies other than the Company and our subsidiaries and associates is quoted from public sources and others, and we have neither verified nor are we responsible for the accuracy of information. The information presented herein regarding certain joint ventures and collaborations of the Company, Vision Fund and SoftBank Group Corp. portfolio companies and investments has been selected on a subjective basis, is provided solely for illustrative purposes and does not purport to be a complete listing of all such collaborations or joint ventures. SoftBank Group Corp., the Company and the Vision Fund each have different strategies and objectives with respect to their investments and portfolio company operations. There is no guarantee that any joint venture will be consummated on the terms expressed herein or at all, or that the joint venture will be successful. All such plans are subject to uncertainties and risks, as well as investor consents and regulatory approvals, as applicable. References to such portfolio companies and investments should not be a recommendation of any particular investment.

#### Important Notice Regarding Trading of SoftBank Corp. Common Stock and Unsponsored American Depository Receipts

The Company encourages anyone interested in trading in its common stock to do so on the Tokyo Stock Exchange. The Company's disclosures are not intended to facilitate trades in, and should not be relied on for decisions to trade, unsponsored American Depository Receipts ("ADRs") representing the shares of its common stock. The Company has not and does not participate in, support, encourage, or otherwise consent to the creation of any unsponsored ADR programs or the issuance or trading of any ADRs issued thereunder. The Company does not represent to any ADR holder, bank or depositary institution, nor should any such person or entity form the belief, that (i) the Company has any reporting obligations under the U.S. Securities Exchange Act of 1934 (the "Exchange Act") or (ii) the Company's website will contain on an ongoing basis all information necessary for the Company to maintain an exemption from registering its common stock under the Exchange Act pursuant to Rule 12g3-2(b) thereunder. To the maximum extent permitted by applicable law, the Company disclaims any responsibility or liability to ADR holders, banks, depositary institutions, or any other entities or individuals in connection with any unsponsored ADRs representing its common stock.

### Corporate Data and Stock Information

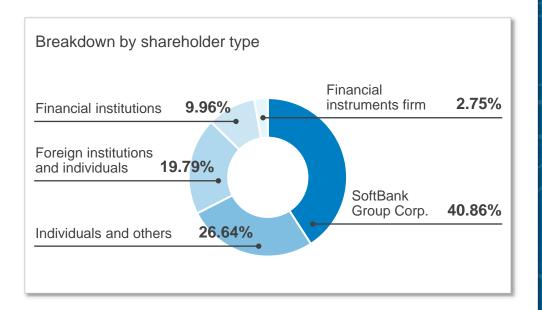


#### Corporate data

Trade Name	SoftBank Corp.
Name and title of representative	Junichi Miyakawa, President & CEO
Founded	December 9, 1986
Nature of business	Provision of mobile communications services, sale of mobile devices, provision of fixed-line telecommunications and ISP services
Number of employees	Non-consolidated: 18,173 Consolidated: 47,313 (As of March 31, 2021)
Share capital	JPY 204,309 million (As of March 31, 2021)

#### Stock information

Number of shares issued	4,787,145,170 shares
Number of Shareholders	890,929



(As of March 31, 2021)



**Mission** 

**Information Revolution** 

— Happiness for everyone

Vision

Becoming a Corporate Group needed most by people around the world

**Growth** strategy

"Beyond Carrier"

Aim to expand business fields other than telecom while further growing the telecom business



# Solving social issues through business and corporate activities

Solving social issues through business

Building society and industry through digital transformation







Connecting people to information to create new excitement







**Creating new business** through open innovation







Solving social issues through corporate activities

Contributing to the global environment with the power of technology







Building high-quality social networks







Developing a resilient management foundation









# Operating company to drive the Information Revolution



Shareholding ratio\*1

40.9%

SoftBank Corp.

**The Company** 

Operating company engaging in telecom and IT businesses

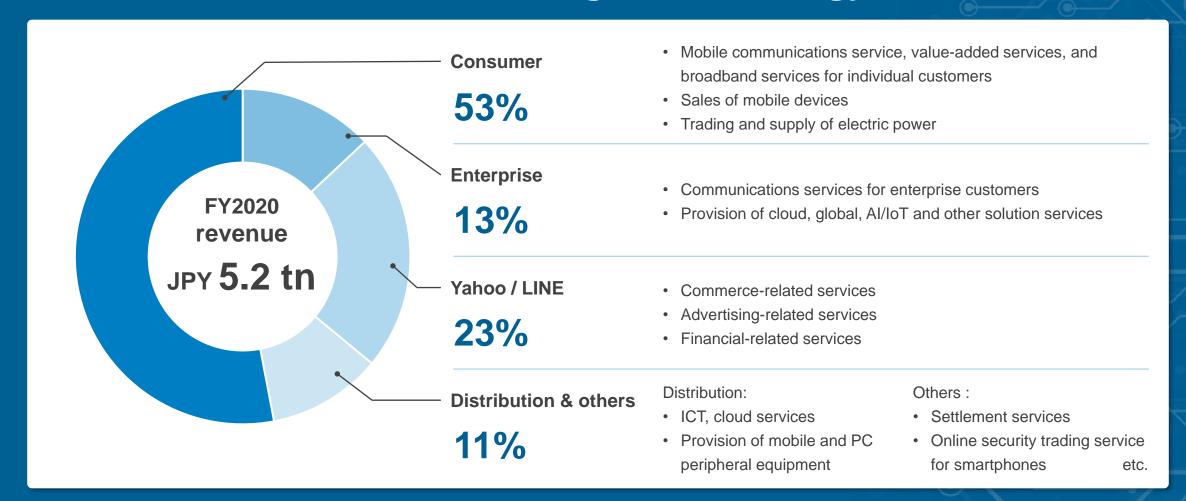
President and CEO

Junichi Miyakawa





# Developing diverse businesses centered on digital technology





### Providing Japan's top-class ICT services



**Mobile communications** 

**Mobile network** 

Video experience World No. 1 \*1 Game experience World No. 1



**E-commerce** 





E-commerce transaction value \*3

JPY 3.2 tn



Social media / messaging services

LINE

Share of smartphone app usage time in Japan \*4

No.1



ICT services for enterprises

% of major corporations in Japan which SoftBank has business relationships with \*2

95%



Online media



Total digital reach in Japan \*4

No.1



**Cashless settlement** 



**SB Payment Service** 

Largest class smartphone payment service provider

Largest class payment service provider

<sup>\*1:</sup> Opensignal Awards -Opensignal's Global Mobile Network Experience Awards 2021. We won 1st place in "Video Experience", 1st place in "Games Experience", and 2nd place (1st place in Japan) in "Voice App Experience" \*2: Approximate percentage of listed companies with revenue of JPY 100 bn or more that have transaction with SoftBank Corp. (as of Feb 2021) \*3: FY2020 result. Sum of Merchandise and Services and digital content \*4: (Source) Nielsen, TOPS OF 2020: DIGITAL IN JAPAN



# Aim to expand business fields other than telecom while further growing the telecom business





### Strong business foundation to expand non-telecom fields

# Compelling customer touchpoints



Mobile / broadband

55 mil users



Online media

80 mil users



**Smartphone payment** 

40 mil user



Communication app

88 mil users

# High technology capabilities







#### Strong sales force



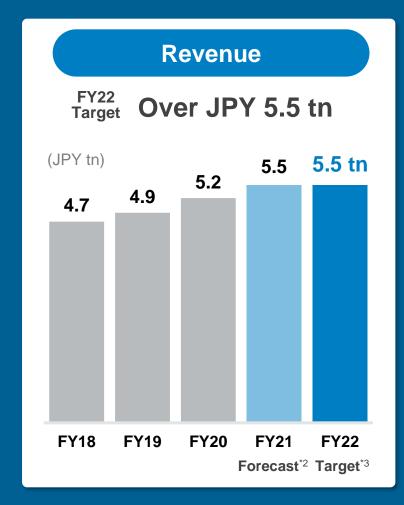


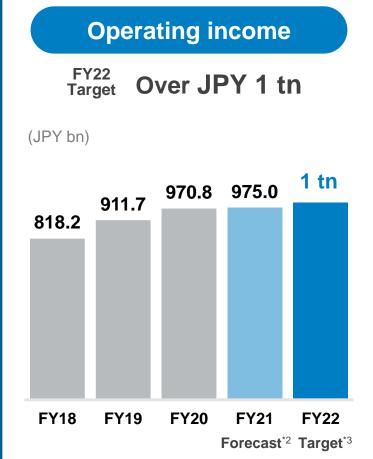


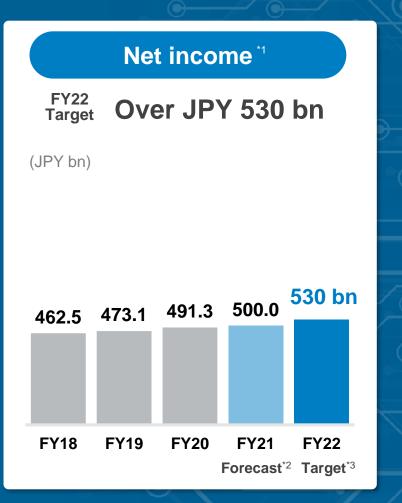
<sup>\*1:</sup> SoftBank = Total No. of mobile main subscribers (47.285 mil) and broadband (8.139 mil) (as of Mar 2021) \*2: Yahoo! JAPAN = No. of annual logged-in user IDs (as of Mar 2020) \*3: PayPay = No. of cumulative registered users (as of Jun 2021) \*4: LINE = No. of monthly active users in Japan (as of Mar 2021) \*5: Total of the engineers in SoftBank Corp., Yahoo Japan Corporation and LINE Corporation (as of Mar 2021) \*6: No. of SoftBank Corp.'s sales staff (Mar 2021) \*7: Approximate percentage of listed companies with revenue of JPY 100 bn or more that have transaction with SoftBank Corp. (as of Feb 2021) \*8: Total of SoftBank and Y!mobile brands' directly-managed stores, agents, mass merchandisers and other retail channels (as of Mar 2021)



# Steady progress toward FY2022 operating income target of JPY 1 trillion



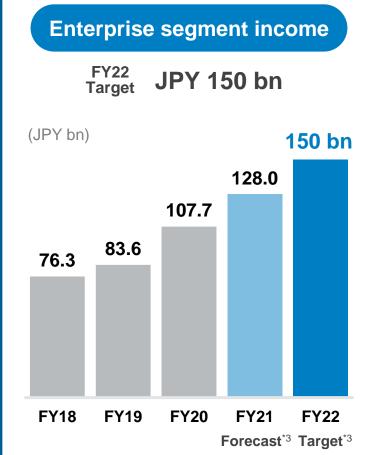


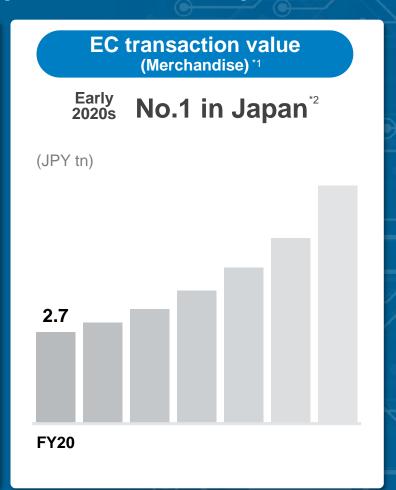




# Expand KPIs such as smartphone subscribers and e-commerce transaction value (merchandise)

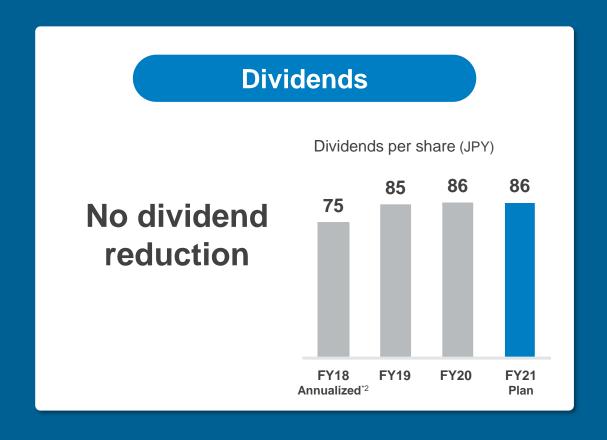


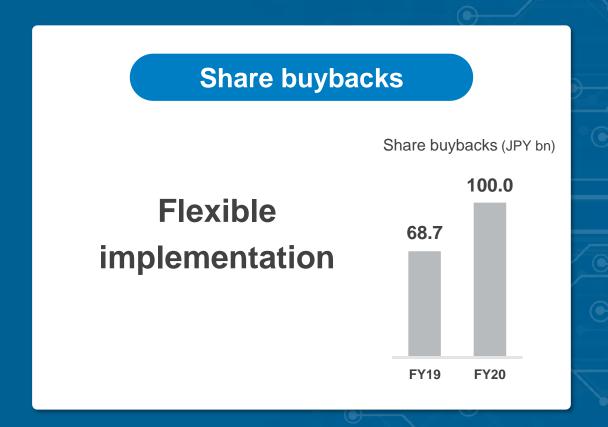






### Total return ratio of approx. 85% (FY2020-FY2022)





<sup>\*1:</sup> Total amount of dividends paid and treasury stock retired during FY20-FY22 / total amount of net income attributable to owners of the Company during FY20-FY22 / total amount of net income attributable to owners of the Company during FY20-FY22 / total amount of net income attributable to owners of the Company during FY20-FY22 / total amount of net income attributable to owners of the Company during FY20-FY22 / total amount of net income attributable to owners of the Company during FY20-FY22 / total amount of net income attributable to owners of the Company during FY20-FY22 / total amount of net income attributable to owners of the Company during FY20-FY22 / total amount of net income attributable to owners of the Company during FY20-FY22 / total amount of net income attributable to owners of the Company during FY20-FY22 / total amount of net income attributable to owners of the Company during FY20-FY22 / total amount of net income attributable to owners of the Company during FY20-FY22 / total amount of net income attributable to owners of the Company during FY20-FY22 / total amount of net income attributable to owners of the Company during FY20-FY22 / total amount of net income attributable to owners of the Company during FY20-FY22 / total amount of net income attributable to owners of the Company during FY20-FY22 / total amount of net income attributable to owners of the Company during FY20-FY22 / total amount of net income attributable to owners of the Company during FY20-FY22 / total amount of net income attributable to owners of the Company during FY20-FY22 / total amount of net income attributable to owners of the Company during FY20-FY22 / total amount of net income attributable to owners of the Company during FY20-FY22 / total amount of net income attributable to owners of the Company during FY20-FY22 / total amount of net income attributable to owners of the Company during FY20-FY22 / total amount of net income attributable to owners of net income attributable to owners of net income attributable to

**Ratio of external Directors: 46% Ratio of female Directors: 23%** 



Junichi Miyakawa President & CEO

Dec. 1991 KK Momotaro Internet Representative Director & President

Jun. 2000 Nagoya Metallic Communications Corp.

(currently SoftBank Corp.) President and Representative Director

Apr. 2006 Vodafone K.K. (currently SoftBank Corp.) Director & Executive Vice President (CTO)

Apr. 2021 SoftBank Corp. President & CEO, in charge of Government Relations (to present)



Ken Miyauchi Representative Director & Chairman



Yasuyuki Imai Representative Director & COO (Enterprise Business)



**Kentaro Kawabe Board Director** (President and Representative Director, Co-CEO of ZHD)



Jun Shimba Representative Director & COO (Consumer Business)



Kazuhiko Fujihara Board Director. **Executive Vice President & CFO** 



Masayoshi Son Board Director, Founder (Representative Director, Corporate Officer, Chairman & CEO of SBG)



Atsushi Horiba Chairman, Representative Director Chairman & Representative & Group CEO of HORIBA, Ltd.



Takehiro Kamigama Director of TDK Corporation



Kazuaki Oki Head of Ohki CPA Office



**Kyoko Uemura** Partner Lawyer at Miyama, Koganemaru & Associates



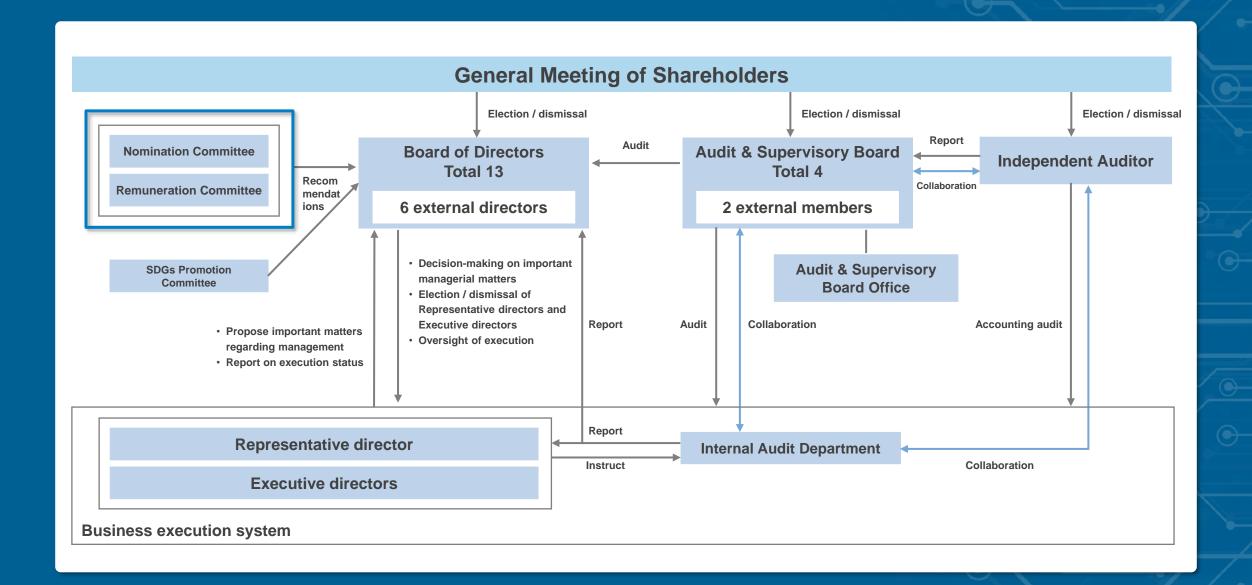
Reiko Hishiyama Professor of Waseda University



Naomi Koshi Partner Lawyer at Miura & Partners

**External Directors** 





### Examples of ESG Initiatives



**Declaration of Carbon-neutral 2030**\*1

Achieving virtually zero greenhouse gas emissions

Achieve 100% renewable energy for Company-wide power supply by FY2030

Contribute to the realization of a decarbonized society by using technologies

**Provision of telecom infrastructure** 

Eliminate global information disparities

- Deliver telecom services to people around the world with airborne base stations of HAPSMobile Inc.
- SoftBank and Smart Africa Secretariat agreed to collaborate on providing affordable broadband solutions in Africa



# Selected in global ESG investment indices



FTSE4Good



FTSE Blossom Japan

**2020** CONSTITUENT MSCIジャパン ESGセレクト・リーダーズ指数

### **Highly rated in domestic surveys**





DX Stock 2021 (only company selected in the ICT industry) PRIDE Index (LGBT-related initiatives)





Nikkei SDGs Management Survey Nikkei Smart Work Management Survey



High investment grade rating

(As of March 31, 2021)

R&I

Rating and Investment Information, Inc.

A+

Long-term rating

a-1

**Short-term rating** 

**JCR** 

Japan Credit Rating Agency, Ltd.



Long-term rating

J-1+

**Short-term rating** 



