# **Chapter Contents At A Glance**

Getting Started	1
Basic Operations	2
Calling	3
Messaging	4
Yahoo! Keitai & PC Site Browser	5
Digital TV	6
Camera & Imaging	7
Media Player & S! Applications	8
Handy Extras	9
Entertainment & Communication	10
Handset Security	11
Data Folder & Memory Card	12
Connectivity & File Backup	13
Handset Customization	14
Appendix	15



- Most operation descriptions are based on default settings with handset open (P.1-2) in Standby (P.1-6).
- •Operations and results may differ by handset status.
- •Sample screenshots, etc. are provided for reference only.
- Actual handset windows, menus, etc. may differ in appearance.
- •"(Japanese)" appears next to functions or applications which require Japanese ability to use as intended.

Guide Usage Notesii
Table of Contentsiii
Accessoryv
Safety Precautionsvi
1 Getting Started
Handset Parts 1-2
Charging Battery 1-4
Power On/Off1-6
Display & Indicators1-7
Accessing Functions1-11
Mobile Manners 1-17
Security Codes1-18
Basic Tools1-19
Double Number 1-21
Additional Functions1-24
Troubleshooting 1-27
2 Basic Operations
Font Size2-2
Wallpaper2-3
Customized Screen & S! Familiar
Usability2-4
Sounds & Alerts2-5
Text Entry2-6
User Dictionary2-11
Dictionary2-12
Search2-14
Caratah Dad 0.15
Scratch Pad2-15
Phone Book2-16

3 Calling	
Emergency Calls	3-2
Voice Calling	3-3
Video Calling	3-5
Decoration Call	3-6
Speed Dial	3-7
Call Log	
Call Time & Call Cost	
Optional Services	
Additional Functions	
Troubleshooting	3-21
4 Messaging	
Messaging	4-2
Sending Messages	4-4
Incoming Messages	4-8
Handling Messages	
Chat Folder	4-13
Mail Groups	
PC Mail	
Additional Functions	
Troubleshooting	4-33
5 Yahoo! Keitai & PC Site Bro	wser
Internet Services	5-2
Yahoo! Keitai	5-3
PC Site Browser	
Browsing	5-5
Bookmarks & Saved Pages	5-7
RSS Feeds	
Additional Functions	5-9
Troubleshooting	5-16

6 Digital TV	
Digital TV	6-2
TV Player	6-8
TV Timer	6-10
Additional Functions	6-11
Troubleshooting	6-16
7 Camera & Imaging	
Camera	7-2
Photo Camera	7-4
Video Camera	7-5
Review	7-6
Shooting Modes	7-7
Editing Images	7-9
Printing	
Additional Functions	
Troubleshooting	7-18
8 Media Player & S! Appli	cations
Media Player	8-2
Music	8-4
Video	8-5
Playlists	8-6
S! Appli	
Additional Functions	
Troubleshooting	8-13
9 Handy Extras	
Calendar & Tasks	9-2
Alarms	9-7
Wakeup TV	9-9
Calculator	9-11
Expenses Memo	9-12

Osaifu-Keitai® 9-13
Simulated Call 9-17
Stopwatch9-18
Countdown Timer 9-19
World Clock 9-20
Hour Minder 9-2
Document Viewer 9-22
Notepad 9-23
ASCII Art 9-24
Voice Recorder 9-25
Scan Barcode 9-26
Create QR Code 9-27
Scan Card 9-28
Text Scanner 9-29
Additional Functions 9-30
Troubleshooting9-42
10 Entertainment & Communication
Mobile Widget
Mobile Widget 10-2 S! Quick News 10-3
Mobile Widget 10-2
Mobile Widget

Memory Card	12-5
Additional Functions	12-7
Troubleshooting	
13 Connectivity & File Back	кир
Infrared	13-2
IC Transmission	13-5
Mass Storage	13-7
Backup	13-8
S! Addressbook Back-up (SAB)	. 13-10
Additional Functions	
Troubleshooting	. 13-15
14 Handset Customization	
Date & Time	14-2
Display & Illumination	14-3
Ringtones & Sounds	
Connectivity	14-6
Reset	14-8
15 Appendix	
USIM Card	15-2
Battery	15-4
Software Update	
Troubleshooting	
Key Assignments	15-8
Pager Codes	. 15-10
Character Codes	
Weather Indicators	
Specifications	
Menu List	
Index	
Warranty & Service	
Customer Service	. 15-39

## Accessory

## ■ Battery (SHBCC1)



- For accessory-related information, please contact SoftBank Mobile Customer Center, General Information (P.15-39).
- Use specified Charger/Headphones (sold separately) only.

## **Safety Precautions**

Read safety precautions before using handset.

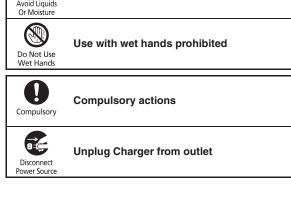
- Observe precautions to avoid injury to self or others, or damage to property.
- SoftBank is not liable for any damages resulting from use of this product.

These labels indicate the degree of risk from improper use. Make sure you thoroughly understand their meanings before reading on.

<u> </u>	Great risk of death or serious injury from improper use	
<b>⚠ WARNING</b>	Risk of death or serious injury from improper use	
<b>⚠</b> CAUTION	Risk of serious injury or damage to property from improper use	

These symbols indicate prohibited or compulsory actions. Make sure you thoroughly understand their meanings before reading on.





Handset, Battery, USIM Card, Charger (Sold Separately) & Memory Card (Sold Separately)



### Use specified battery, Charger (sold separately) and Desktop Holder (sold separately) only.



Compulsory

Non-specified equipment use may cause battery to leak, overheat, burst or ignite, and may cause Charger to overheat, ignite, malfunction, etc.

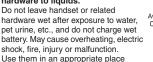
### Do not disassemble, modify or solder handset or related hardware. May cause fire, injury, electric shock or malfunction. Battery may leak,



overheat, burst or ignite. Modifying handsets is prohibited by the Radio Law and subject to a penalty.

#### Do not expose handset or related hardware to liquids.

properly.





Or Moisture

Do not charge battery in or expose handset or related hardware to extreme heat (e.g., near fire or sources of heat, in direct sunlight. inside vehicles, etc.).



Prohibited

May cause warping/malfunction; battery may leak, overheat, ignite or burst. Handset or related hardware may become hot to the touch, leading to burn injuries, etc.

#### Do not force battery/Charger into handset. Check the direction and retrv.



Prohibited

Battery may leak, overheat, burst, ianite, etc.

## **WARNING**

Do not place handset, battery or Charger in/on ovens, microwave ovens, pressure cookers, induction stoves or other cooking appliances. Battery may leak, overheat, burst or ignite. Handset/Charger may overheat,



Keep handset off and Charger disconnected near gas stations or places with fire/explosion risk. Handset use near petrochemicals or other flammables may cause fire/ explosion: turn handset off before using Osaifu-Keitai® at gas stations

(cancel IC Card Lock beforehand).

emit smoke, ignite, malfunction, etc.



#### Do not apply strong shocks or impacts.



Prohibited

Do not drop/throw handset or related hardware. Battery may leak, overheat. burst or ignite, resulting in fire, electric shock, malfunction, etc.

## If there is unusual sound/odor. smoke or any other abnormality:



Compulsory

Continued use may cause fire, electric shock, etc.; grasp plug to disconnect Charger, turn off handset, then remove battery, being careful not to burn or iniure vourself.

Keep liquids (water, pet urine, etc.) or conductive material (pencil lead. metallic strip, metal iewelry, etc.) away from charging terminals, **External Device Port or Memory** Card Slot.



May cause short circuit, resulting in fire, malfunction, etc.

## **!** CAUTION

Do not place handset or related hardware on unstable surfaces. Handset or related hardware may fall. resulting in injury, malfunction, etc.; be especially careful when Vibration is set.



Keep handset and related hardware out of infants' reach.



Infants may choke from swallowing handset or related hardware or be injured, etc.

If your child is using handset and related hardware, explain all instructions and supervise usage. Misuse may cause injury, etc.



Compulsory

## **Battery**

ignite, etc.



## **⚠** DANGER

Read battery label to confirm battery type: use/ dispose of battery accordingly.

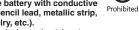
Do not dispose of battery in fire. Battery may leak, burst, ignite, etc.



Do not damage battery (with a nail, hammer, foot, etc.) or subject it to strong impacts or shocks. Battery may leak, overheat, burst,



Keep wire or other metal objects away from battery terminals. Do not carry/store battery with conductive material (pencil lead, metallic strip, metal jewelry, etc.).



Battery may leak, overheat, burst, ianite, etc.

If battery fluid gets in eyes, do not rub: rinse with water and consult a doctor immediately. Eyes may be severely damaged.



Compulsory

## **↑** WARNING

If battery fluid contacts skin or clothes, discontinue handset use and rinse with clean water immediately. May cause skin damage.



Compulsory

If battery does not charge properly. stop trying.

Battery may leak, overheat, burst, ianite, etc.



If there is abnormal odor, excessive Compulsory

heat, discoloration or distortion, remove battery, being careful not to burn or injure yourself. Avoid fire sources.

Continued use may cause battery to leak, overheat, burst, ignite, etc.

## **↑** CAUTION

Do not dispose of an exhausted battery with ordinary refuse.

Tape over battery terminals before disposal. Take battery to a SoftBank Shop, or follow the local disposal regulations.



#### Handset

## **⚠ WARNING**

Do not use Mobile Light near people's faces. Evesight may be temporarily affected

leading to accidents.

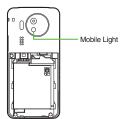


or performance of procedure other than those specified herein may result in



Prohibited

hazardous radiation exposure. As the emission level from Mobile Light LED used in this product is harmful to the eyes, do not attempt to disassemble the cabinet. Servicing is limited to qualified servicing station only.



## ■ Mobile Light LED Properties

- a) Emission Duration: Continuous
- b) Wavelength
- White: 400 700 nm c) Maximum Emission Output
  - White: 310  $\mu$ W (620  $\mu$ W inside handset)

#### Do not use handset while driving or cycling.

Accidents may result. Phone use while driving or cycling is prohibited by law and subject to a penalty; park in a legal parking space



Prohibited

beforehand. Turn handset power off near electronic devices that employ high precision



Compulsory

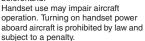
Compulsory

control systems or weak signals. May cause electronic malfunctions, etc. Be especially careful near the following devices: Hearing aids, implanted pacemakers/

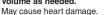
defibrillators and other electronic medical equipment: fire alarms. automatic doors and other automatic control devices.

### Turn handset power off before boarding aircraft.

Cancel the setting that turns handset power on automatically (alarm, etc.) beforehand



Users with a heart condition should adjust ringtone Vibration and Volume as needed.



electric shock

If thunder is heard while outdoors, turn power off; find cover. There is a risk of lightning strike or



Compulsory

Compulsory

Do not look into Infrared Port during infrared transmissions.

Eyesight may be affected.



Prohibited

## **!** CAUTION

Do not use handset when it may affect a vehicle's electronic equipment. Handset use inside vehicles may cause electronic equipment to

malfunction, resulting in accidents.



Compulsory

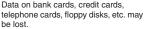
Compulsory

If you experience any skin irritation associated with handset use. discontinue handset use and

consult a doctor. Metal and other materials (P.15-18) may cause skin irritation, rashes, or itchiness depending on your physical

condition.

Keep handset away from magnetic cards, etc.



Do not swing handset by strap. May harm self or others; strap may break, resulting in injury or handset malfunction/breakage.

Handset may become hot while in use, especially at high temperature. Prolonged contact with skin may cause burn injuries.



Prohibited

Always maintain some distance from Speaker while ringtones, music or other handset sounds play. Excessive volume may damage ears



Prohibited

Keep fingers, straps, etc. outside when opening/closing handset. May cause injury, breakage, etc.

or hearing.

or hearing.



Watch TV from a distance in good liaht.

Watching in poor light or too close may affect eyesight.



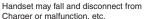
Moderate handset volume when using Headphones. Excessive volume may damage ears



## Charger (Sold Separately)

## **WARNING**

### Do not charge battery on unstable surfaces.





Prohibited

Prohibited

Do not cover/wrap Charger while charging.



Charger may overheat, resulting in fire. malfunction, etc.

Use only the specified voltage. Non-specified voltages may cause fire. malfunction, etc.

- AC Charger (sold separately): AC 100V-240V Input
- In-Car Charger (sold separately: use in negative earth vehicles only): DC 12V/24V Input

Do not use power adapters. Using Charger with step-up/step-down transformer may cause fire, electric shock or malfunction.

### Leave Charger unplugged during periods of disuse; grasp plug to disconnect it.

May cause electric shock, fire or malfunction



Use only the specified fuse for In-Car Charger (sold separately). Non-specified fuse may cause fire or malfunction. See In-Car Charger manual for details



If liquids (water, pet urine, etc.) seep inside Charger, grasp plug and disconnect it immediately.

May cause electric shock, smoke or fire.

If plug is dusty, grasp it and disconnect Charger, then clean with a dry cloth. Fire may result.

Do not use In-Car Charger (sold

earth vehicles only.



separately) in positive earth vehicles. May cause fire, etc. Use in negative Prohibited

Plug Charger firmly into the outlet, keeping the plug and Charger/ Desktop Holder charging terminals away from conductive material (pencil lead, metallic strip, metal iewelry, etc.).

May cause electric shock, short circuit, fire, etc.

#### Do not touch Charger plug with wet hands.

May cause electric shock, malfunction. etc.

Do not touch Charger if thunder is heard.

May cause electric shock, etc.



Prohibited

Compulsory



Grasp plug and disconnect Charger before cleaning.

May cause electric shock, etc.



Disconnect Power Source

Always grasp plug (not cord) to disconnect Charger. Pulling the plug by cord may damage cord, causing electric shock, fire, etc.



Compulsory

Do not subject AC Charger (sold separately) to strong shocks or impacts while it is plugged into the outlet.



May cause malfunction or injury.

Do not touch charging terminals of Desktop Holder (sold separately) while it is connected to the outlet. May cause burn injuries.



## **Handset Use & Electronic Medical** Equipment

This section is based on "Guidelines on the Use of Radio Communications Equipment such as Cellular Telephones and Safeguards for Electronic Medical Equipment"

(Electromagnetic Compatibility Conference, April 1997) and "Report of Investigation of the Effects of Radio Waves on Medical Equipment, etc." (Association of Radio Industries and Businesses, March 2001).



## WARNING

Persons with implanted pacemaker/ defibrillator should keep handset more than 22 cm away.



Compulsory implanted pacemakers or defibrillators.

If you intend to use electronic medical equipment other than implanted pacemaker/defibrillator outside medical facilities, consult the vendor on radio wave effects.



Compulsory

Radio waves may interfere with electronic medical equipment.

Radio waves may interfere with

Observe these rules inside medical facilities to avoid effects of radio waves on electronic medical equipment:



- Do not enter an operating room or an Intensive or Coronary Care Unit while carrying a handset.
- Keep handset off in hospitals: cancel the setting that turns handset power on automatically (alarm, etc.) beforehand.
- Even in lobbies or other places where handset use is permitted. keep handset off near electronic medical equipment.
- · Obev medical facility rules on mobile phone use.

Turn handset off in crowds or trains where persons with implanted pacemaker/defibrillator may be near; cancel the setting that turns handset power on automatically (alarm, etc.) beforehand.



Radio waves may interfere with implanted pacemakers or defibrillators causing such devices to malfunction.

## **General Notes**

#### General Use

- SoftBank is not liable for any damages resulting from accidental loss/alteration of files saved on handset/Memory Card. Keep separate copies of Phone Book entries, etc.
- Handset transmissions/TV signal reception may be disrupted inside buildings, tunnels or underground, or when moving into/out of such places.
- Use handset without disturbing others.
- Handsets are radios as stipulated by the Radio Law. Under the Radio Law, handsets must be submitted for inspection upon request.
- Handset use near landlines, TVs or radios may cause interference.
- For proper use of Memory Card (sold separately), read the manual beforehand.
- Beware of eavesdropping.

Because this service is completely digital, the possibility of signal interception is greatly reduced. However, some transmissions may be overheard.

## Eavesdropping

Deliberate/accidental interception of communications constitutes eavesdropping.

• An export license may be required to carry the handset into other countries if it is to be used by or transferred to another person. However, no such license is required when you take the handset abroad for personal use on a vacation or business trip and then bring it back. Export control regulations in the United States provide that an export license granted by the US government is required to carry the handset into Cuba, Iran, North Korea, Sudan or Syria.

## **Handset & Hardware Care**

- Handset is not water-proof. Avoid exposure to liquids and high humidity.
  - Keep handset away from precipitation.
  - Cold air from air conditioning, etc. may condense causing corrosion.
- Avoid dropping handset in damp places (restroom, bath/shower room, etc.).
- On the beach, keep handset away from water and direct sunlight.
- Perspiration may seep inside handset causing malfunction.
- If handset is left with no battery or an exhausted one, data may be altered/lost. SoftBank is not liable for any resulting damages.
- Use handset between 5°C 35°C (35% 85% humidity).
- Avoid extreme temperatures and direct sunlight.
- Exposing lens to direct sunlight may damage color filter and affect image color.
- Battery may not charge properly if ports/ terminals are obstructed by dust, etc. Clean with a dry cloth, cotton swab, etc.
- Clean handset with a dry, soft cloth. Using alcohol, thinner, etc. may damage it.
- Avoid scratching handset Display.
- Avoid heavy objects or excessive pressure. May cause malfunction or injury.
  - Do not sit on handset in back pants pocket.
  - Do not place heavy objects on handset inside handbags, packs, etc.

- Connect only specified products to Headphone Port. Other devices may malfunction or cause damage.
- Always turn off handset before removing battery. If battery is removed while saving data or sending mail, data may be lost, changed or destroyed.
- Do not remove Memory Card or turn off handset power while using the card; may result in data loss or malfunction.
- When walking outside, moderate handset volume to avoid accidents.
- Do not use Desktop Holder (sold separately) inside vehicles. Vibration may damage handset, etc.

## **Function Usage Limits**

These functions are disabled after handset upgrade/replacement or service cancellation: Camera; Media Player; S! Applications; TV. After a period of disuse, these functions may be unusable; retrieve Network Information (P.14-6) to restore usability.

## **Mobile Camera**

- Mind your manners when using handset camera.
- Test the camera before capturing/recording special moments.
- Do not use handset camera in places where photography or videography is prohibited.

## **Electromagnetic Waves**

For body-worn operation, this phone has been tested and meets RF exposure guidelines when used with accessories containing no metal, that position handset a minimum of 15 mm from the body. Use of other accessories may not ensure compliance with RF exposure guidelines.

## **CE Declaration of Conformity**

## C € 0168

Hereby, Sharp Telecommunications of Europe Ltd, declares that 831SH is in compliance with the essential requirements and other relevant provisions of Directive 1999/5/EC. A copy of the original declaration of conformity for each model can be found at the following Internet address: http://www.sharp.co.jp/k-tai/



## **Battery - CAUTION**

### Use specified battery or Charger only.

Non-specified equipment use may cause malfunctions, electric shock or fire due to battery leakage, overheating or bursting.

Do not dispose of an exhausted battery with ordinary refuse; always tape over battery terminals before disposal. Take battery to a SoftBank Shop, or follow the local disposal regulations.

Charge battery in ambient temperatures between 5°C and 35°C; outside this range, battery may leak/overheat and performance may deteriorate.



## European RF Exposure Information

Your mobile device is a radio transmitter and receiver. It is designed not to exceed the limits for exposure to radio waves recommended by international guidelines. These guidelines were developed by the independent scientific organization ICNIRP and include safety margins designed to assure the protection of all persons, regardless of age and health.

The guidelines use a unit of measurement known as the Specific Absorption Rate, or SAR. The SAR limit for mobile devices is 2 W/kg. As mobile devices offer a range of functions, they can be used in other positions, such as on the body as described in this user guide.

Model	At the Ear**	On the Body
831SH	1.109 W/kg	0.871 W/kg

As SAR is measured utilizing the device's highest transmitting power the actual SAR of this device while operating is typically below that indicated above. This is due to automatic changes to the power level of the device to ensure it only uses the minimum level required to reach the Network. The World Health Organization has stated that present scientific information does not indicate the need for any special precautions for the use of mobile devices. They note that if you want to reduce your exposure then you can do so by limiting the length of calls or using a handsfree device to keep the mobile phone away from the head and body.

Please see Electromagnetic Waves on the left for important notes regarding body-worn operation. "Measured in accordance with international guidelines for testing.

#### **FCC Notice**

- This device complies with part 15 of the FCC Rules. Operation is subject to the following two conditions:
  - (1) This device may not cause harmful interference, and (2) this device must accept any interference received, including interference that may cause undesired operation.
- Changes or modifications not expressly approved by the manufacturer responsible for compliance could void the user's authority to operate the equipment.

### **FCC Information to User**

This equipment has been tested and found to comply with the limits of a Class B digital device, pursuant to Part 15 of the FCC Rules. These limits are designed to provide reasonable protection against harmful interference in a residential installation. This equipment generates, uses and can radiate radio frequency energy and, if not installed and used in accordance with the instructions, may cause harmful interference to radio communications.

However, there is no guarantee that interference will not occur in a particular installation; if this equipment does cause harmful interference to radio or television reception, which can be determined by turning the equipment off and on, the user is encouraged to try to correct the interference by one or more of the following measures:

- 1. Reorient/relocate the receiving antenna.
- 2. Increase the separation between the equipment and receiver.

- Connect the equipment into an outlet on a circuit different from that to which the receiver is connected.
- Consult the dealer or an experienced radio/TV technician for help.



### **FCC RF Exposure Information**

Your handset is a radio transmitter and receiver. It is designed and manufactured not to exceed the emission limits for exposure to radio frequency (RF) energy set by the Federal Communications Commission of the U.S. Government.

The guidelines are based on standards that were developed by independent scientific organizations through periodic and thorough evaluation of scientific studies. The standards include a substantial safety margin designed to assure the safety of all persons, regardless of age and health. The exposure standard for wireless handsets employs a unit of measurement known as the Specific Absorption Rate, or SAR. The SAR limit set by the FCC is 1.6 W/kg.

Model	FCC ID	At the Ear	On the Body
831SH	APYHRO00091	0.590 W/kg	0.450 W/kg

This device was tested for typical body-worn operations with the back of the handset kept 1.5 cm from the body. To maintain compliance with FCC RF exposure requirements, use accessories that maintain a 1.5 cm separation distance between the user's body and the back of the handset. The use of beltclips, holsters and similar accessories should not contain metallic components in its assembly.

The use of accessories that do not satisfy these requirements may not comply with FCC RF exposure requirements, and should be avoided. The FCC has granted an Equipment Authorization for this model handset with all reported SAR levels evaluated as in compliance with the FCC RF emission guidelines. SAR information on this model handset is on file with the FCC and can be found at <a href="https://fijallfoss.fcc.gov/oetcf/eas/reports/GenericSearch.cfm">https://fijallfoss.fcc.gov/oetcf/eas/reports/GenericSearch.cfm</a> under the Display Grant section after search.ing on the corresponding FCC ID (see table on the left). Additional information on Specific Absorption Rates (SAR) can be found on the Cellular Telecommunications & Internet Association (CTIA) Website at <a href="http://www.phonefacts.net">http://www.phonefacts.net</a>.

## Rights, Trademarks & Patents

## **Portrait Rights**

Portrait rights protect individuals' right to refuse to be photographed or to refuse unauthorized publication/use of their photographs. Portrait rights consist of the right to privacy, which is applicable to all persons, and the right to publicity, which protects the interests of celebrities. Therefore, photographing others including celebrities and publicizing/distributing their photographs without permission is illegal; use handset camera responsively.

## Copyrights

Copyright laws protect sounds, images, computer programs, databases, other materials and copyright holders. Duplicated material is limited to private use only. Use of materials beyond this limit or without permission of copyright holders may constitute copyright infringement, and be subject to criminal punishment. Comply with copyright laws when using images captured with handset camera.

The software contained in handset is copyrighted material; copyright, moral right and other related rights are protected by copyright laws. Do not copy, modify, alter, disassemble, decompile or reverse-engineer the software, and do not separate it from hardware in whole or part.

Video recording and playback are based on MPEG-4. This product is licensed under the MPEG-4 Visual Patent Portfolio License for the personal and non-commercial use of a consumer to (i) encode video in compliance with the MPEG-4 Video Standard ("MPEG-4 Video") and/or (ii) decode MPEG-4 Video that was encoded by a consumer engaged in a personal and non-commercial activity and/or was obtained from a licensed video provider. No license is granted or implied for any other use. Additional information may be obtained from MPEG LA.

See http://www.mpegla.com.

This product is licensed under the MPEG-4 Systems Patent Portfolio License for encoding in compliance with the MPEG-4 Systems Standard, except that an additional license and payment of royalties are necessary for encoding in connection with (i) data stored or replicated in physical media which is paid for on a title by title basis and/or (ii) data which is paid for on a title by title basis and is transmitted to an end user for permanent storage and/or use. Such additional license may be obtained from MPEG LA. LLC.

See http://www.mpegla.com for additional details.



Handset employs RSA® BSAFE™ software developed by RSA Security

RSA is a registered trademark of RSA Security Inc.

BSAFE is a registered trademark of RSA Security Inc. in the United States and/or other countries.

This product is equipped with JBlend™ designed to accelerate the performance of Java<sup>™</sup> Application. Powered by JBlend<sup>™</sup>. Copyright 1997-2009 Aplix Corporation.





All rights reserved.

JBlend and JBlend-related brands are trademarks or registered trademarks of Aplix Corporation in Japan and other countries.

Java and Java-related brands are trademarks or registered trademarks of Sun Microsystems, Inc. in the United States and other countries.







microSDHC<sup>™</sup>, microSD<sup>™</sup> and miniSD<sup>™</sup> are trademarks of the SD Card Association.

## **NetFront**®

This product employs NetFront Browser (Internet browser) and NetFront SMIL Player developed by ACCESS Co., Ltd.

Copyright@ 2009 ACCESS Co., Ltd. ACCESS and NetFront are trademarks or registered trademarks of ACCESS Co., Ltd. in Japan or other countries.

This product includes a module developed by Independent JPEG Group.

Microsoft, PowerPoint and Excel are registered trademarks of Microsoft Corporation in the United States and/or other countries

Powered by Mascot Capsule®/Micro3D Edition™. Mascot Capsule is a registered trademark of HI Corporation.

©2002-2009 HI Corporation. All rights reserved.

FeliCa is a contactless IC card technology developed by Sony Corporation.

FeliCa is a registered trademark of Sony Corporation. (a) is a registered trademark of FeliCa Network. Inc.

Osaifu-Keitai is a registered trademark of NTT DOCOMO, INC.

QR Code is a registered trademark of DENSO WAVE INCORPORATED.



## **ADOBE FNABIFD**

This product contains Adobe® Flash® Lite™ player software under license from Adobe Systems Incorporated.

Adobe Flash Lite Copyright © 2003-2007 Adobe Systems Incorporated. All rights reserved. Adobe. Flash and Flash Lite are either registered trademarks or trademarks of Adobe Systems Incorporated in the United States and other countries.

Wakeup TV, VeilView, Smartlink and Animation View are trademarks or registered trademarks of SHARP Corporation.

## picsel

Document Viewer is enabled by Picsel Technologies.

Picsel, Picsel Powered, Picsel Viewer, Picsel File Viewer, Picsel Document Viewer, Picsel PDF Viewer and the Picsel cube logo are trademarks or registered trademarks of Picsel Technologies Ltd.

Chaku-Uta and Chaku-Uta Full are registered trademarks of Sony Music Entertainment (Japan) Inc.

BookSurfing® is a registered trademark of CELSYS Inc., Voyager Japan, Inc. and INFOCITY Inc.

Genius English-Japanese Dictionary @2005-2008 Taishukan

Genius Japanese-English Dictionary @2005-2008 Taishukan

Meikvo Japanese Dictionary ©2005-2008 Taishukan

### Wikipedia

GNU Free Documentation License Wikipedia is a registered trademark of Wikimedia Foundation, Inc. in the United States and/or other countries.

- Genius EJ-Dic MX.net ©KONISHI Tomoshichi. MINAMIDE Kosei & Taishukan, 2008
- Genius JE-Dic MX.net ©KONISHI Tomoshichi. MINAMIDE Kosei & Taishukan, 2008
- Meikvo J-Dic MX.net ©KITAHARA Yasuo & Taishukan, 2008
- Imidas Encyclopedia ©SHUEISHA Inc.
- Encyclopedia Nipponica, Digital Daijisen, PROGRESSIVE English-Japanese Dictionary. PROGRESSIVE Japanese-English Dictionary ©Shogakukan Inc.
- Hot Pepper Pockets is a registered trademark of Recruit Co., Ltd.
- Amazon.co.ip is a trademark of Amazon.com. Inc. or its affiliates.

SOFTBANK, SoftBank and the SoftBank logo are trademarks or registered trademarks of SOFTBANK CORP. in Japan and other countries.

Yahoo! and the Yahoo! and Y! logos are trademarks or registered trademarks of Yahoo! Inc.

#### **CP8 PATENT**

Video Call, S! Application, Customized Screen, Sky Mail, Movie Sha-mail, Sha-mail, 3D Pictogram, Input Memory, Multi Job, S! Mail, Graphic Mail, Feeling Mail, S! Information Channel, S! Town, S! Loop, PC Site Browser, Weather Indicator, S! Quick News, S! Addressbook Back-up, S! Circle Talk, S! Friend's Status, Lifestyle-Appli, S! Familiar Usability, PC Mail, Double Number, Decoration Call, Secure Remote Lock and Mobile Widget are trademarks or registered trademarks of SOFTBANK MOBILE Corp.

Other company and product names mentioned herein are trademarks or registered trademarks of their respective owners.

## Specific Absorption Rate (SAR)

## 831SH meets the government's requirements for exposure to radio waves.

These requirements are based on scientific basis to assure that radio waves emitted from mobile phones and other handheld wireless devices do not affect human health. They require that the Specific Absorption Rate (SAR), which is the unit of measurement for the amount of radiofrequency absorbed by the body, shall not exceed 2 W/kg. This limit includes a substantial safety margin designed to assure the safety of all persons, regardless of age or health, and meets the international standard set by International Commission on Non-Ionizing Radiation Protection (ICNIRP) in cooperation with World Health Organization (WHO).

All mobile phones, prior to product launch, must be certified as compliant with government requirements as stipulated by the Radio Law. 831SH has been granted Technical Regulations Conformity Certification by TELECOM ENGINEERING CENTER. Its highest SAR value is 0.975 W/kg. This value was obtained by TELECOM ENGINEERING CENTER as part of the certification process. SAR tests were conducted with handset transmitting at its highest certified power level in accordance with testing methods set by the government. While there may be differences between the SAR levels for various handsets, they all meet the governmental requirements for safe exposure. The actual SAR level of the handset while operating can be well below the highest value. This is because the handset is designed to operate at multiple power levels so as to use only the power required to reach the Network.

Additional information on SAR can be obtained on the following Websites.

Ministry of Internal Affairs and Communications http://www.tele.soumu.go.jp/e/ele/index.htm Association of Radio Industries and Businesses (ARIB) http://www.arib-emf.org/initiation/sar.html (Japanese)

\*Requirements are stipulated in Radio Law (Ordinance Regulating Radio Equipment, Article 14-2).

